

WORKSPACE DETAILS BLOCK C WORKSPACES 11-15



Contact our team now, we'll be delighted to help.

0800 433 7000 INFO@S2W.UK







PREMIUM SPECIFICATION

FULL DETAILS SHOWN IN THE BROCHURE AND ONLINE

AREA 1,500 SQFT (139 SQM)

RENT PCM TBC RENT PA TBC SERVICE CHG PA 1,500

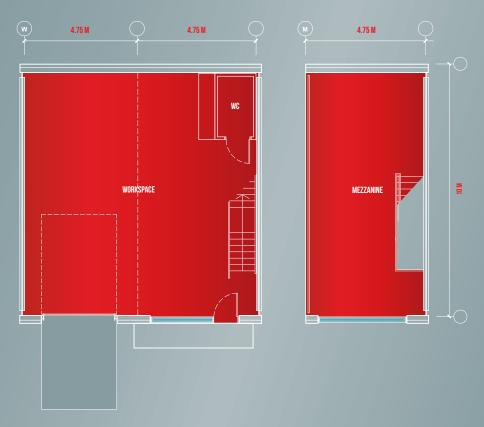
COSTS SHOWN ARE GBP PER UNIT BASED ON STANDARD TERMS

TO LET WORKSPACES 11-15

s2w-warminster.uk

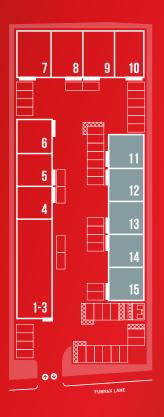
FLOOR PLAN.

LEFT AND RIGHT HAND FORMAT WORKSPACES ARE AVAILABLE. SEE SITE PLAN.



All measurements are approximate and for reference only

SITE PLAN.





BASE SPECIFICATION

FULL DETAILS SHOWN IN THE BROCHURE AND ONLINE

AREA 1,500 SQFT (139 SQM)

RENT PCM 1,500 RENT PA 18,000 SERVICE CHG PA 1,500

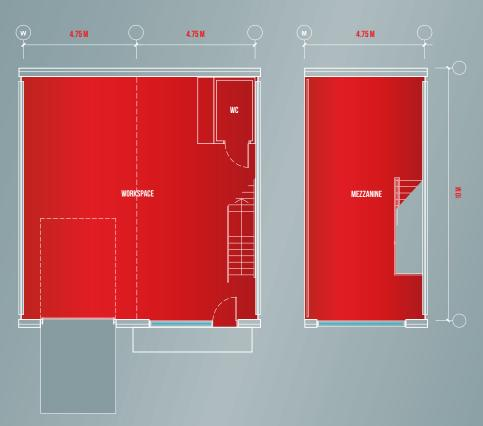
COSTS SHOWN ARE GBP PER UNIT BASED ON STANDARD TERMS

TO LET WORKSPACES 11-15

s2w-warminster.uk

FLOOR PLAN.

LEFT AND RIGHT HAND FORMAT WORKSPACES ARE AVAILABLE. SEE SITE PLAN.



All measurements are approximate and for reference only

SITE PLAN.

